Ascella EMS

Emergency Lighting / Batten



Features

Osram high performance drivers

Slim and wide body models

PMMA opalised diffuser

Chassis and accessory metal surfaces treated & degreased, finished in a white polyester-epoxy powder-coat and baked for unprecedented protection and the highest quality finish

Energy efficient electronic control gear

Rechargeable NiCad battery

Single-point emergency

Surface mounting

Knockouts for in-line mounting

Quick and easy installation



Commercial buildings

Offices

Schools

Hotels / motels

Showrooms / galleries

Options

Dimmable

CCT 3000K, 4000K or 6500K

Standards

Manufactured under ISO 9001:2015 to standards

IEC/AS/NZS 60598.1

IEC/AS/NZS 60598.2.1

IEC/AS/NZS 60598.2.22

AS/NZS 2293.3

IEC/AS/NZS CISPR 15

Mounting Methods



Surface mounted













Ascella EMS

Emergency Lighting / Batten



Specifications

Model	ACS435RBLxKEMS	ACW435RBLxKEMS
Operation	Sustaine	ed
Nominal Power (W)	35	35
Input Voltage	220 - 240 VAC !	50 / 60 Hz
Luminous Flux (Im)*	3700	3700
Efficacy (lm/W)*	110	106
CRI	≥ 80	
Power Factor	0.96	
CCT (K)	3000 / 4000	/ 6500
Beam Angle (°)	100	
Luminaire Rated Life (hrs)	50,000	
Ambient Temp. ta (°C)	35	
Classification	D63	
Weight (kg)	1.84	2.34

[&]quot;x" denotes CCT, 3 = 3000K; 4 = 4000K; 7 = 6500K

^{*}Specifications shown for 4000K

Parameter	Technical Data						
Lamp Type	3 x 1W LED module						
Supply Voltage	240 VAC 50 / 60 Hz						
LED Power	3W						
Luminous Flux	330 lm						
Efficacy	112 lm/W						
Emergency Duration	2 hrs						
Recharge Period	16 hrs						
Battery Type	Nickel Cadmium (NiCad)						
Charge Monitor	LED						
Test Facility	Micro switch						
Safety Features	Low battery voltage cut off						
Construction	Injection-moulded fire-retardant high-impact						
Classification	D63						

Ascella emergency battens are fitted with a pre-wired slide-on module that contains a 3W light source, a charge monitor and a micro test switch. This module is attached to one end of the luminaire and the charger and battery are housed within.



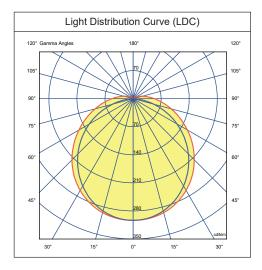
Ascella EMS

Emergency Lighting / Batten

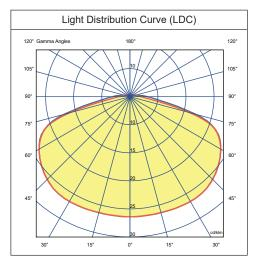


Lighting Data

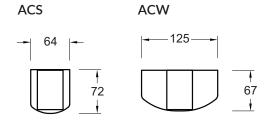
ACW435RBL4KEMS -Standard Mode

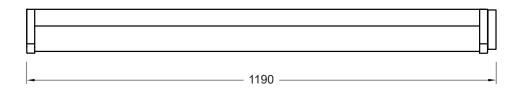


ACW435RBL4KEMS - Emergency Mode



Dimensions





Spacings

Mounting Height (m)		2.1	2.4	2.7	3.0	3.3	3.6	4.0	4.5	5.0	6.0	7.0	8.0	9.0	10.0	15.0	
Classi	spacing between luminaires (m)																
Plane C0	D63	L	19.4	20.3	21.1	21.8	22.4	23.0	23.7	24.5	25.2	26.4	27.4	28.1	28.6	28.9	28.0
Classification			spacing between luminaire & wall (m)														
Plane C0	D63	W	9.7	10.1	10.5	10.9	11.2	11.5	11.8	12.2	12.6	13.2	13.7	14.0	14.3	14.4	14.0
Based on AS2293.1-2005 (minimum 0.2 lux)																	



