TuffLED CT Exterior Lighting / Weatherproof

Features

Switchable colour temperature (3000K-4000K-6500K) UV stabilized polycarbonate body UV stabilized impact resistant PC opal diffuser Vandal resistant Insect proof One piece moulded expanded polyurethane gasket Direct surface mounting White powdercoated metal gear tray

Applications

Garages, carports Tool sheds Boat sheds Pergolas Salt air environment

Standards

Manufactured under ISO 9001:2015 to standards IEC/AS/NZS 60598.1 IEC/AS/NZS 60598.2.1 IEC/AS/NZS CISPR 15

Mounting Methods



Surface mounted









TuffLED CT

Exterior Lighting / Weatherproof

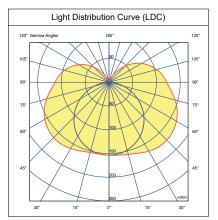


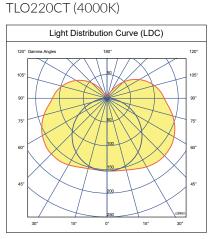
Specifications

Model		TLO220CT	
Nominal Power (W)		20	
Input Voltage	220 - 240 VAC 50 / 60 Hz		
Luminous Flux (Im)	1053	1179	1119
Efficacy (Im/W)	60	69	63
CCT Switchable (K)	3000	4000	6500
CRI		> 80	
Power Factor		0.90	
Rated Life L70B50 (hr)		30,000	
Ambient Temp. ta (°C)		35	
Weight (kg)		1.26	

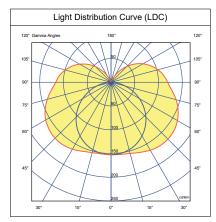
Lighting Data

TLO220CT (3000K)

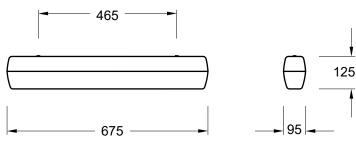




TLO220CT (6500K)



Dimensions









All photometric and electrical data published are of $\pm 10\%$ tolerance. Characteristics and specifications may change without notice. All electrical installations / connections should be carried out by a suitably qualified person. Application images are indicative only and may not contain actual Davis product. The information contained in this publication is typical and must not be interpreted as a guarantee of individual product performance.